
9300 LIFT READY SERIES





9300 LIFT READY ROLLING GRILLES

Redesigned in every possible way to streamline the installation, saving time and money.



LIFT READY PORTCULLIS Straight Grille Pattern



LIFT READY LABRYRINTH **Brick Grille Pattern**



LIFT READY PRISTINE

Polycarbonate Panels



LIFT READY VENTANA

Perforated Aluminum





Lift Ready's attached racheting charging arm makes winding the spring easy and safe. And the slotted headplates allow the barrel to drop in place, speeding installation.



Lift Ready's exclusive Smart-Lock System allows end-users to engage the lock at a convenient height and then close grille to the floor, the grille locks automatically.



Lift Ready's exclusive extruded aluminum telescoping support tubes make loading, unloading and installing a lighter and easier task.



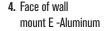
3" deep guides with wool pile insert for quiet operation mount to special angles, telescoal supports or steel tubes.

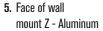


5/16" aluminum hoods rods spaced 1-3/4" O.C. with spacer tubes on every other rod and vertical links on 9" centers [optional perforated or ploycarbonate panel available.]

MOUNTING DETAILS

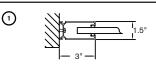
- 1. Between jamb mount
- 2. Lift Ready tube mount
- 3. Steel tube mount

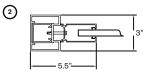


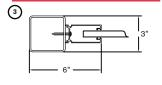


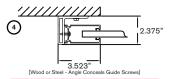


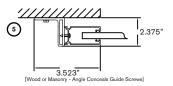
7. Face of wall mount Z - Steel

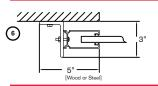


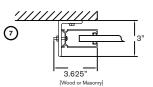












The Door to Quality.

VISIT YOUR DOOR PROFESSIONAL AT: